Self – Sustainable Power Substation Power Allocation with IoT based Wireless Transfer of Energy based Monitoring System

M. Shyamalagowri, P. Akila, M. Mohanapriya, V. Naveenkumar

Abstract: To advance the optimization of the framework, the power assignment procedure is proposed meaning to stimulate the checking sensors remotely. It's a system used to apportion the all-out existing power at the transmitter along the various reception apparatuses (or layers). But it is found confounded and uneconomical by the sensors used in observing operation placed in power station. In this paper, it is proposed a self-ruling Wireless Sensor Network (WSN), in light of energy collecting and remote exchange of energy. Internet based real-time checking framework for power substation applications and compact support strategy for maintenance can be offered by Internet of Things (IoT). Its application will encourage guaranteeing the power framework's solidness and security, just as ensure the earth and meet the reasonable advancement necessities. This innovation underlines improvement in our normal way of life, work effectiveness, and an impetus for monetary development. The advantage of the Internet of Things (IoT) and associated nodes has been on a lofty slope lately. This paper focuses to examination, fabricate, test, execute and investigate on a practical vitality observing and control framework utilizing IoT gadgets. And furthermore points by applying the concept of parameter enhancement in the framework, a WSN can be effectively utilized.

Index Terms: Energy gathering, Internet of Things (IoT), Power Allocation, Wireless Transfer of Energy (WTE).

I. INTRODUCTION

The Internet of Things (IoT) worldview guarantees that, in no time, making a huge and persistently developing system. Power substation observing framework is one of the fundamental utilizations of IoT for guaranteeing solid and savvy power supply of intensity dispersion organize. The real time data collecting framework guarantees the performance and precision of the system to help for avoiding the unexpected problems due to failures. In this paper, it is proposed in building up an internet checking framework which encourages data gathering, better administration, condition appraisal and dynamic capacities.

Revised Manuscript Received on May 27, 2020. Correspondence Author*

Dr. M. Shyamalagowri,* M.E., Ph.D., ASP / EEE, Erode Sengunthar Engineering College, Perundurai, Erode – 638057, Affiliated to Anna University, Chennai Email id: mshyamalagowri2011@gmail.com

Ms. P. Akila, Final Year EEE Email id: akila01698@gmail.com							
Ms.	М.	Mohanapriya,	Final	Year	EEE	Email	id:
mmohanapriya3599@gmail.com							
Mr.	V.	Naveenkumar,	Final	Year	EEE	Email	id:
vnaveenkumarv35@gmail.com							

© The Authors. Published by Blue Eyes Intelligence Engineering and Sciences Publication (BEIESP). This is an <u>open access</u> article under the CC BY-NC-ND license (<u>http://creativecommons.org/licenses/by-nc-nd/4.0/</u>)

A high-inspecting rate IoT-based observing framework with information logging capacities is created and executed to screen different basic parameters, including voltage, recurrence and transformer temperatures in power substations. This paper intends to show the commonsense improvement of an IoT-based ongoing checking framework with a high testing rate for observing and control of substations. The optimal wireless energy transfer concept determined to empower an IoT framework relies upon an assortment of variables, for example, nature where the system is conveyed troubles in forestalling the execution of such IoT in a force substation zone is the technique for vitality to all hubs in the framework one energizing system for stimulating IoT structures is Wireless Transfer of Energy (WTE), which has built up an expanding proportion of enthusiasm for the progressing years. The Problem of wiring IoT devices and grants resuscitating their batteries remotely.

II. PROPOSED METHOD:

Energy Gathering And Distribution Model:

In this proposed model, three plans of nodes specifically base node, power node, and sensors are thought of. The base node is related with a consistent stable wellspring of energy and is the last objective for the data transmitted by sensors. In a power substation locale, a base node can be the checking room in the district of the substation yard that is the site of course of action of the WSN. Power nodes are set close HV terminals and sensors are mounted where they are relied upon to finish their distinguishing endeavors. A power node reliably gathers energy from the trading electric field around HV contraptions. Besides, a power nodes scatters a section of the gathered energy among various including sensors by radiating RF signals towards them, through what it called as energy signals. The remainder of the bit of the power accumulated at the power nodes is used by the power nodes to transmit the assembled data back to the base node. It is normal that, the sensors are not related with a consistent wellspring of energy. Thusly, all the fundamental energy for the sensors is gotten from the power node. Sensors transmit their data to the power node and the power node moves the data back to the base node. In this paper, a sign that is used for transmitting data is suggested as a data signal. In the above technique, sensors transmit to the power node at different transmission powers.

Published By: Blue Eyes Intelligence Engineering & Sciences Publication © Copyright: All rights reserved.



Retrieval Number: D9139049420/2020©BEIESP DOI: 10.35940/ijeat.D9139.069520 Journal Website: <u>www.ijeat.org</u> The transmission power from sensors to the power node can be a self-assertive variable and thusly it is implied in boldface. The power node designates particular transmission powers for animating each sensor, with the exception of uses one single transmission power for transmitting the got data from all sensors back to the base node.

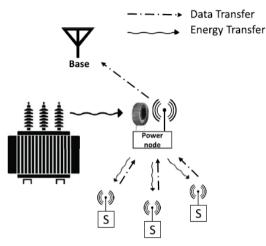


Fig.1: Energy Gathering and Distribution Model

Block Diagram:

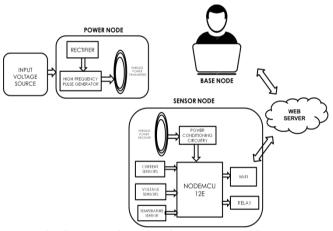


Fig. 2 Block Diagram of the Proposed System

The blocks utilized in this proposed framework

- NODEMCU12E controller.
- Voltage, Current and Frequency sensor incorporated with a buzzer.
- Update on web server utilizing the IoT module.
- LM35 switch on the fan when the temperature extended the preset worth.
- A variable resistor/potential transducers utilized in sensors.

III. CIRCUIT DESCRPTION:

Wireless Power Transfer Section:

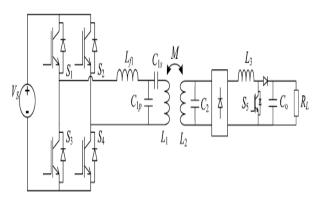


Fig.3. Wireless Power Transfer

WPT, WET and Electromagnetic Power Transfer are different methods of remote energy transmission. In WPT, the transmitter gadget produces a period changing electromagnetic field, which transmits power across space to a collector gadget. The collector gadget removes power from the field and conveyances it to an electrical burden. This remote power transmission innovation dispenses with the utilization of physical connection like wires and batteries, and expanding the portability, accommodation, security of an electronic gadget for all clients. Wireless Power Transmission idea is more solace for driving electrical gadgets where interconnecting wires are badly designed, risky.

The figure depicts the wireless power a system orders into two classes, close to field and far-field. In close to field or non-radioactive procedures, the power transfer is done over short partition by electromagnetic fields using inductive coupling between loops of wire or by electrostatic fields using capacitive coupling between metal cathodes. Inductive coupling is the most broadly used remote development which consolidates charging handheld devices like telephones and rotating brushes, induction cooking, and remotely charging or in artificial heart pacemakers an implantable clinical gadget, or electric vehicles. Yet, a critical issue associated with all wireless power transmission frameworks is restricting the introduction of individuals and other living things to conceivably damaging electromagnetic fields.

2. Sensor Node:

The sensor nodes are utilized for procuring real time status of transformer electrical parameters. Temperature, voltage and current of transformers are checked, the information is send over web and the live following of these parameters should be possible in utilizing IoT innovation from anyplace around the globe which is financially savvy in nature. In this way the dependable authority can get to data on any force disappointment or support. It comprises of Arduino board, hub MCU, voltage sensor, temperature sensor, current sensor and force supply as appeared in the figure. The

sensors sense the parameters and send this to Arduino



Retrieval Number: D9139049420/2020©BEIESP DOI: 10.35940/ijeat.D9139.069520 Journal Website: www.ijeat.org

13

Published By: Blue Eyes Intelligence Engineering & Sciences Publication © Copyright: All rights reserved.



nano. It forms it and send to Wi-Fi module.

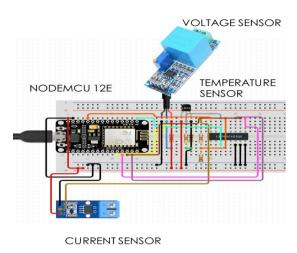


Fig. 4. Sensor Node

3. Wireless Power Transfer:

Wireless Power Transfer is a concept of transmission of electrical power from a primary source to an electrical burden with no physical contact. A circuit that changes over AC 230V 50Hz to AC 12V, High frequency (HF). The yield is taken care of to a tuned loop forming as the principle of an air-core transformer. The minor coil builds up a voltage of HF 12volt. The power transfer is finished by the essential to the optional that is separated with 5cm separation.

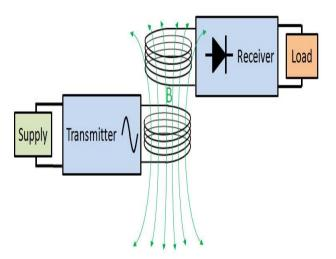
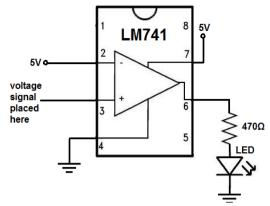
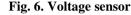


Fig. 5. Wireless Power Transfer

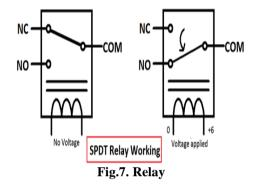
4. Voltage Sensor:

The voltage sensors classifications as capacitive form voltage sensor and resistive create voltage sensor where the estimation is affected by on the voltage divider. The sensor is utilized to screen and decides the degree of voltage in the framework that might be both the alternating and direct current. The info can be the voltage though the yield can be switches, simple voltage signal, simple current sign, a discernible sign, and so on. Sensors are a gadget which detect or recognize and respond to specific kinds of electrical or some optical signs. Execution of voltage sensor has gotten a magnificent decision to the anticipated voltage estimation techniques.





5. Relay:



A relay is an electrically worked switch, many actualized by electromagnetic guideline. Energy transfers are used where it is basic to get to a circuit by another low-control flag, or where one sign must control a couple of circuits. The main exchanges were used as a piece of long partition communicates circuits as enhancers: they reiterated the flag rolling in from one circuit and re-transmitted it on another circuit. Transfers were used broadly in phone exchanges and early PCs to perform insightful assignments.

A sort of transfer that can manage the high force required to control an electric motor or different loads straightforwardly. Electromagnetic Attractive locking transfers require one beat of loop capacity to move their contacts a single way, and another, diverted pulses to push them back. Rehashed pulses from a similar info don't influence. Electromagnetic attractive coupling moves are used in applications where meddled with force ought not to be able to change the contacts. Electromagnetic Attractive locking moves can have either single or twofold curves.

On a solitary circle gadget, the trade will work one way when control is related with one cutoff and will reset when the uttermost point is traded. On a twofold loop contraption, when a delighted voltage is applied to the reset twist, the contacts will advance. Rotating current created electromagnetic alluring hook moves have single circles that use managing diodes to isolate among work and reset order

6. Current Sensor:

The electric flow of current in a wire is idenfied and a flag comparative with that present is geenrated by a current sensor.

Published By: Blue Eyes Intelligence Engineering & Sciences Publication © Copyright: All rights reserved.



Retrieval Number: D9139049420/2020©BEIESP DOI: 10.35940/ijeat.D9139.069520 Journal Website: <u>www.ijeat.org</u>

Self – Sustainable Power Substation Power Allocation with IoT based Wireless Transfer of Energy based Monitoring System

The delivered flag might be as basic voltage or even a propelled yield. The made flag can be then used to show the purposeful current in an ammeter, or can be taken care of for advance examination in a data making sure about framework, or can be used for control. The present courses through a wire or in a circuit voltage drop happens and convert current to estimated yield voltage.

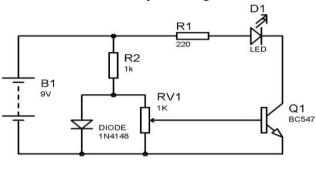


Fig. 8. Current Sensor

7. Wi-Fi Module:

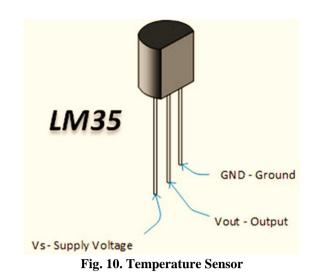
The ESP8266 Wi-Fi Module is an independent SOC module with an incorporated TCP/IP convention stack which get to Wi-Fi arrange by microcontroller. The ESP8266 Wi–Fi module can either have an application or offloading all Wi-Fi organizing capacities from outer application processor. This module is fit for on-board preparing and capacity ability that permits it to be coordinated with the sensors. Also, the principle application is in explicit gadgets through its GPIOs with negligible advancement in advance and insignificant stacking during runtime. Its high level of onchip incorporation allows an insignificant outer hardware, front-end module intended to possess negligible PCB territory.



Fig. 9. Wi-Fi Module

8. Lm35 Temperature Sensor:

The LM35 temperature sensor is utilized in the proposed framework for temperature finding system in terms of electrical output with a thermistor. This sensor doesn't require any enhancement due to the usage of thermocouples which produces high output voltage corresponding to the temperature identified in the sensor with the conversion ratio of 0.01V / $^{\circ}$ C and adjustment and precision of temperature of +/ - 0.4°C at room temperature and +/ - 0.8°C over a scope of 0°C to +100°C.



9. Frequency Sensor:

The RF signal marker circuit is utilized to follow the proximity of RF signals and electromagnetic uproar in the neighborhood area, office or shop which is steady instrument while testing or illustrating RF circuits. It can in like manner be used to perceive electrical disturbance in premises..

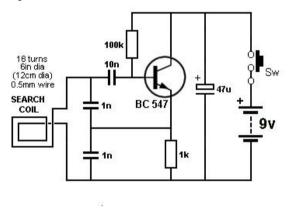


Fig. 11. Frequency Sensor.

Application Of The Proposed System

- Substations
- Power plants
- Production industry
- Oil rigs

IV. EXPERIMENTAL RESULT



Fig. 12. Experimental Result

Retrieval Number: D9139049420/2020©BEIESP DOI: 10.35940/ijeat.D9139.069520 Journal Website: <u>www.ijeat.org</u>

Published By: Blue Eyes Intelligence Engineering & Sciences Publication © Copyright: All rights reserved.





To confirm the proposed investigation and assess the exhibition of the framework, PC reproductions were directed and are introduced in this area. Our examination doesn't have a requirement for the sensors to be situated at an equivalent good ways from the force hub. A few suspicions are considered for power portion to the channels by arbitrary produced esteem or determined from exponential circulation of unit variance. On the off chance that more than one sensor transmits simultaneously, a crash happens and the transmission isn't be fruitful. The wireless transmission of energy is considered as effective when the signal to noise ratio is higher compared to the set threshold value with flow in both directions (from sensor to power node and from power to base node) with the condition of no collision. The dynamic force distribution can give better execution contrasted with fixed power portion method. For additional examination, expanding the quantity of sensors would build the blackout likelihood. For channel get to be that as it may, the impact of expanding the encompassing sensors is twofold. Principally, the reaped vitality should be separated among more sensors. Furthermore, the impact likelihood increments if the expanding the quantity of sensors would build the crash likelihood. It is comprehended that the premise of commitment to the blackout likelihood is a result of the crash between neighboring sensors and not relies on the constrained measure of vitality accessible.

V. CONCLUSION AND DISCUSSION:

WSN with self-manageable configurations with various sensors supported a power node was discussed. In this work, two force assignment procedures were proposed. In the main method, a fixed force is allotted to every hub and talked about as an imperfect force designation system which has a lower execution in return for a less difficult usage. In the subsequent procedure, the doled out forces could be balanced progressively so as to give the most extreme conceivable capacity to every node. In order to empower the observing framework in real time, the proposed idea of WSN can conceivably be implemented in a substation situation or near high voltage electrical cables with the selfcontrolled sensor node approach of remote power transfer. At exactly the same time, the innovation is relied upon to give new plans of action through checking, following and mechanization capacities for a huge scope. Today, the vitality collecting innovation empowers the increase in the limited number of uses because of the absence of a widespread arrangement which would give enough vitality to uproot batteries and the mains in low force applications. The vital deterrents are the size of the usage, the significant expense and the development of the innovation. In this venture, we have built up a down to earth IoT application for the modern pivoting condition, controlled exclusively by remote power transfer. Since the remote trade of energy is may be improvident, but the future research may get extended with the WSN in power station as included parameters close to perfect characteristics.

REFERENCES

 Dr. Ghous Buksh Narejo, Shahyan Pervez Bharucha, Danny Zarir Pohwala, "Remote μc Based Monitoring of Substation and Control Sys thro. GSM Modem", International Journal of Scientific &

Retrieval Number: D9139049420/2020©BEIESP DOI: 10.35940/ijeat.D9139.069520 Journal Website: <u>www.ijeat.org</u> Engineering Research, Volume 6, Issue 1, January-2015 ISSN 2229-5518 PP-714-720

- Prof. Kunal V.Ranvir, Mayuri A. Solanke, Rohit P. Ratnaparkhi, Ashvini N. Sable, "Substation Monitoring Sys.", International Journal of Engineering and Technical Research (IJETR), ISSN: 2321-0869, Volume-3, Issue-2, February 2015, PP-306-308.
- Vihar Desai, Avee Desai, Rishi Sharma, Arjun Jariwala, "Imp. of Remote Monitoring of Substation Equip's Using GSM", International Journal of Advanced Research in Electrical, Electronics and Instrumentation Engineering, Vol. 5, Issue 6, June 2016, PP-5565-5571.
- Mrs. Krupal Dhimar, Mr. Jenish Patel, Mr. Yasin Shaikh, Mr. Anas Musani, Mr. Krishn Patel, "Substation Monitoring and Control Using μC & GSM", International Research Journal of Engineering and Technology (IRJET), Volume: 04, Issue: 04, Apr -2017 e-ISSN: 2395 -0056, p-ISSN: 2395-0072, PP-398-403.
- Dr.P.B.Pankajavalli1,Mr.G.S.Karthick,Mr.M.Sridhar,Mr.A.Muniyapp an, "A System for Monitoring the Electricity Sub-Station using IoT", International Journal of Advanced Research in science and Engineering, Vol. 6, Issue 12, December 2017, PP-682-690.
- Mr.S.S.Ghodhade, Dhiraj.D.Patil, Ajaykumar.S.Pujari, Sachin.S.Ayare kar, Prakash.B.Bandgar, Ashwini.S.Waghmare, "Substation Monitoring And Control Sys.", International Journal of Scientific Research and Review, ISSN NO: 2279-543X, Volume 7, Issue 3, 2018, PP-475-482.
- Amol Ram Kate, Girish Baban Dongare, Krishana Maroti Janwade, Payal Burande, Narendra P. Zinjad, "Substation Monitoring System", International Journal for Research in Applied Science & Engineering Technology (IJRASET) Volume 6 Issue V, May 2018 PP-2537-2542.
- Balamurugan, R. Bhavya, K. Radhakrishnan, M. Kannan, N. Lalitha, "Substation Monitoring and Control based on µC Using IoT", International Journal of Recent Technology and Engineering (JJRTE), ISSN: 2277-3878, Volume-7, Issue-5S3, February 2019, PP-581-585.
- Bagyalaxmi Behera, Mihir Narayan Mohanty "Supervision and Control of Substation by using GSM Module and µC", International Journal of Innovative Technology and Exploring Engineering (IJITEE) ISSN: 2278-3075, Volume-8, Issue-11S, September 2019,PP-946-952.

AUTHOR PROFILE

Technology,





finished PG degree M.E. (Control Systems) in the year 2006 at PSG College of Technology, Coimbatore and finished the Doctoral degree and viva dated on 27th July 2018. She is Life member in ISSSE – Membership ID - LM05183, Life member in ISTE – Membership ID - LM48326, Life member in IAE (International Association of Engineers) – Membership ID – 146350, Professional Member in IFERP (Institute for Engineering Research and Publication) – Membership ID – PM96732508. She was acted as a resource person and jury in 10 events. She was participated in 30

Dr. M. Shyamalagowri, M.E., Ph.D, serving in ESEC, Perundurai, Erode District,

Tamilnadu as an Associate Professor in EEE

department. She has finished UG degree B.E.

(EEE) in the Year 2001 at KSR College of

Thiruchengodu. She

has

in 10 events. She was participated in 30 Workshop / seminars, 22 FDP and presented 52 research works are presented in various conferences and published 20 Journals.

Ms. P. Akila, studying Final year B.E. (EEE)in ESEC, Perundurai, Erode – 638057 having good academic performance and placed in Core Industry. She is the member in ISTE. She has completed her project work in Mettur Thermal Power plant during December 2019 to March 2020. Presented many papers in National / International Conferences.

Published By: Blue Eyes Intelligence Engineering & Sciences Publication © Copyright: All rights reserved.



Self – Sustainable Power Substation Power Allocation with IoT based Wireless Transfer of Energy based Monitoring System



Ms. M. Mohanapriya, studying Final year B.E. Final year B.E. (EEE)in ESEC, Perundurai, Erode – 638057 having good academic performance and placed in Core Industry. She is the member in ISTE. She has completed her project work in Mettur Thermal Power plant during December 2019 to March 2020. Presented many papers in National / International Conferences.



Mr. V. Naveen Kumar, studying Final year B.E. Final year B.E. (EEE)in ESEC, Perundurai, Erode – 638057 having good academic performance and placed in Core Industry. She is the member in ISTE. She has completed her project work in Mettur Thermal Power plant during December 2019 to March 2020. Presented many papers in National / International Conferences.



Retrieval Number: D9139049420/2020©BEIESP DOI: 10.35940/ijeat.D9139.069520 Journal Website: <u>www.ijeat.org</u>

17